## Welcome to First Grade!

### SCHOOL YEAR 2022-2023



Teachers Mrs. Nelson 1-1 Mrs. Anderson 1-2 Mrs. Olson 1-3 Mrs. Sterne 1-4






### Our Daily Schedule

**Morning Meeting Reading Block** Math Block Lunch/Recess 11:50-12:40 Brain Break/Quiet Time Specialist **Phonics Block** Snack **Rotating Subjects** End of Day



- Reading (Wonders 2023 Curriculum)
  - Fluency
  - · Comprehension
  - · Guided Reading Groups
- Writing (Wonders 2023 Curriculum)
  - · Grammar
  - Mechanics
  - Spelling (inventive spelling)
  - Creating and collaborating
  - · Various writing genres



Language Arts





## Language Arts


- Sight Words (195 through Wonders)

  - Daily 5/Centers/Learning Path

Seesaw & Interactive iPad Learning Apps

# Inventive Spelling

In first grade our students are still learning inventive spelling. As the year goes on they are learning the English Language spelling rules.



# First Grade Sight Words

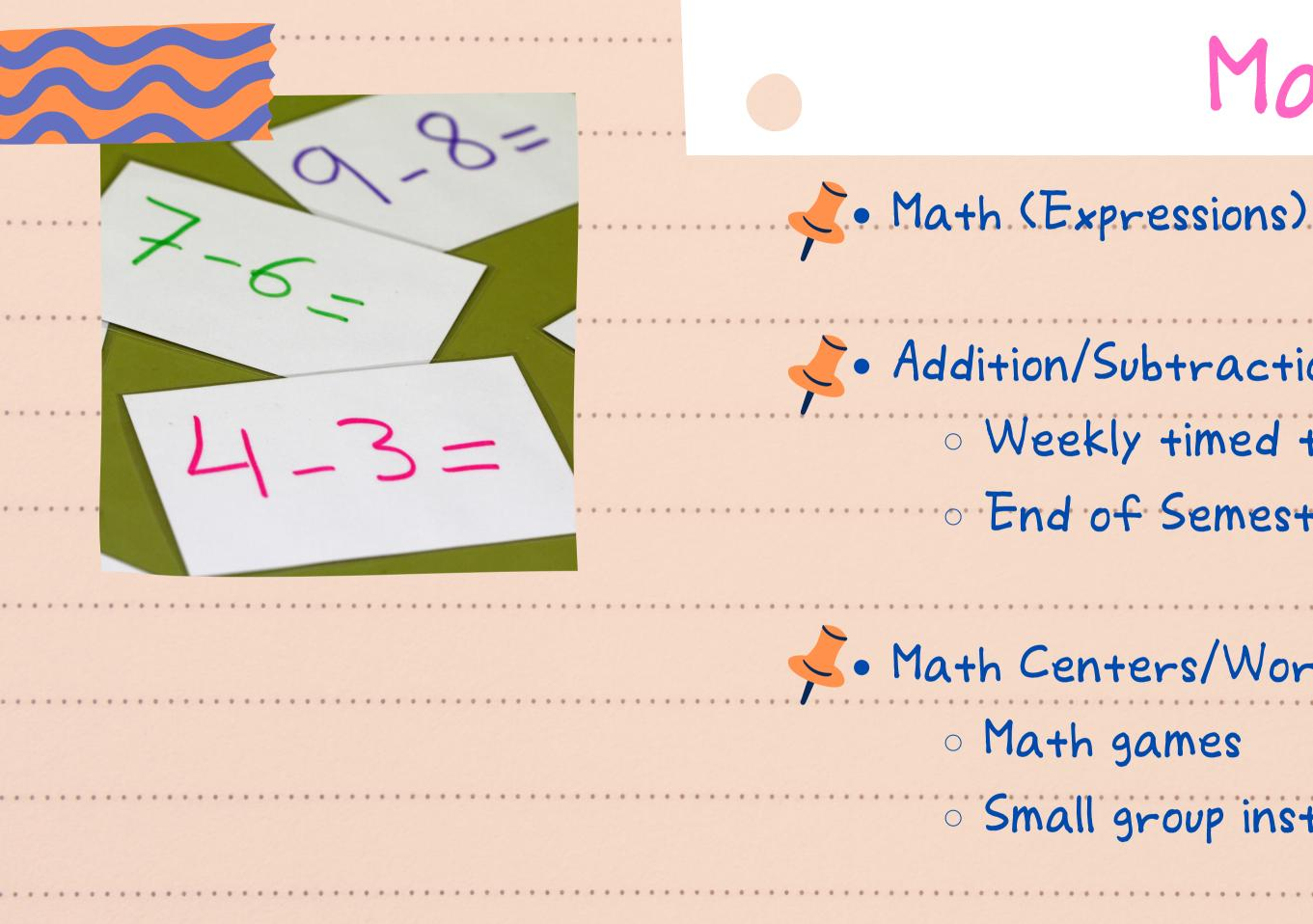
First graders are expected to know sight words 1-195 from the Wonders curriculum. The lists are in color order and we refer to them as the Rainbow lists.

		Red	List			
and	a	to	in	is	you	
for	on	are	as	with	his	
this	have	from				
		Total corre	ect: /25			
		Orang	ge List			
had	by	word	but	not	wha	
your	can	said	there	use	an	
		Total corre	ect: /20			
		Yello	w List			
how	their	if	will	up	othe	
them	these	so	some	her	woul	
		Total corre	ct: /20			
		Gree	n List			
time	has	look	two	more	write	
way	could	people	my	than	first	
		Total corre	ect: /20			
		Blue	List			
oil	now	find	long	down	day	
may	part	over				
		Total corre	ect: /15			
		Purpl	e List			
take	only	little	work	know	plac	
give	most	very	after	ter thing		
man	think	say				
		Total corre	ect: /25			
		Pink	List			
help	through	much	before line		righ	
same	tell	boy	follow	came	want	
three	small	set				
		Total corre	ct: /25			

### Zaner-Bloser Handwriting

In first grade, we practice writing uppercase and lowercase letters from the alphabet each week.





### Math

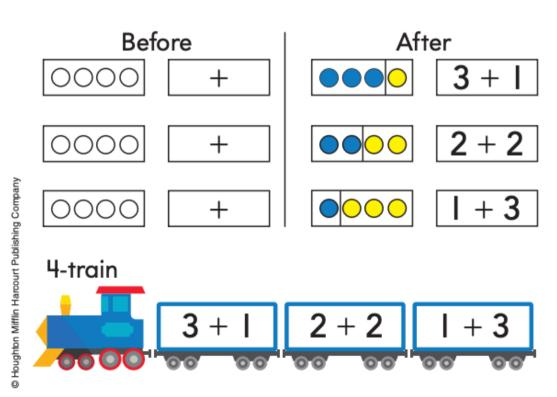
- Addition/Subtraction Math Facts 0-12 • Weekly timed test
  - End of Semester assessment 0-12
- Math Centers/Workshop/Math Path

  - Small group instruction
- Interactive iPad Learning Apps

# Family Letters

When new concepts are taught these letters are sent home to help guide your instruction at home.

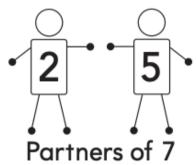
To make the concepts clear, this program uses some special vocabulary and materials that we would like to share. Below are two important terms that your child is learning:



### **Dear Family:**

Your child is learning to find the smaller numbers that are "hiding" inside a larger number. He or she will be participating in activities that will help him or her master addition, subtraction, and equation building.


- Partners: Partners are two numbers that can be put together to make a larger number. For example, 2 and 5 are partners that go together to make the number 7.
- Break Apart: Children can "break apart" a larger number to form two smaller numbers. Your child is using objects and drawings to explore ways of "breaking apart" numbers of ten or less.



Children can discover the break-aparts of a number with circle drawings. They first draw the "Break-Apart Stick" and then color the circles to show the different partners, as shown below. Sometimes they also write the partners on a special partner train, which is also shown below.

## Social Studies

- Social Studies (Social Studies Alive)
  - Getting along
  - Rules in school
  - o Maps
  - Needs and Wants
  - · Long Ago vs. Today







Science • Science (FOSS) · Air & Weather • Sound and Light

• Plants and Animals

• Outdoor Classroom • Three Rivers Naturalist Ms. Cristina!



### Character Education

### Morning Meeting - Second Step/Mind Up


School-Wide Assemblies

Character Education Class




Stop and Think Tickets

SOAR Slips







# Home Practice (Optional)

- Phonic/Spelling practice
- Math Facts
- Book Bag Daily Reading
- Unit Math Review Packets



# Home Practice

These weekly sheets, located on the back of the Classroom News, break down the skills we are working on. They also include the spelling lists as well as the sight words we are learning for the week.



Unit 1, Week 1

### **Dear Family Member:**

This week our class will be focusing on what children do at school. We will also be talking about rules and why we need them.

we'll be practicing.

My Words to Know Review: Red list sight words

Guided Practice/Practice Have your child read the sentences. Prompt them to identify the high-frequency words in connected text and blend the decodable words.

- 1. Does a cat nap?
- 2. Pam is not sad.
- 3. I like school.
- 4. What can you see?

### Word Workout

cat man rag iam ham am

Here are some resources you can use with your child to help reinforce the skills

### Sight words (orange list): does, not, school, what

 Words to Know Help your child use the words to make up a guestion and an answer about school. Spelling/Phonics: short a Help your child identify and generate words that rhyme with their spelling words. This week's phonic sound is the short a sound, as in cat, man, and rag.

	mad	pad	sad	zap	cap	dad	vat	tan	rat	
١	map	lap	lab	tab	tag	rag	ran	mad	fat	

\*\*Any changes in your child's attendance/absence and end of day transportation should be communicated with the office staff (Nicole Sharma).\*\*

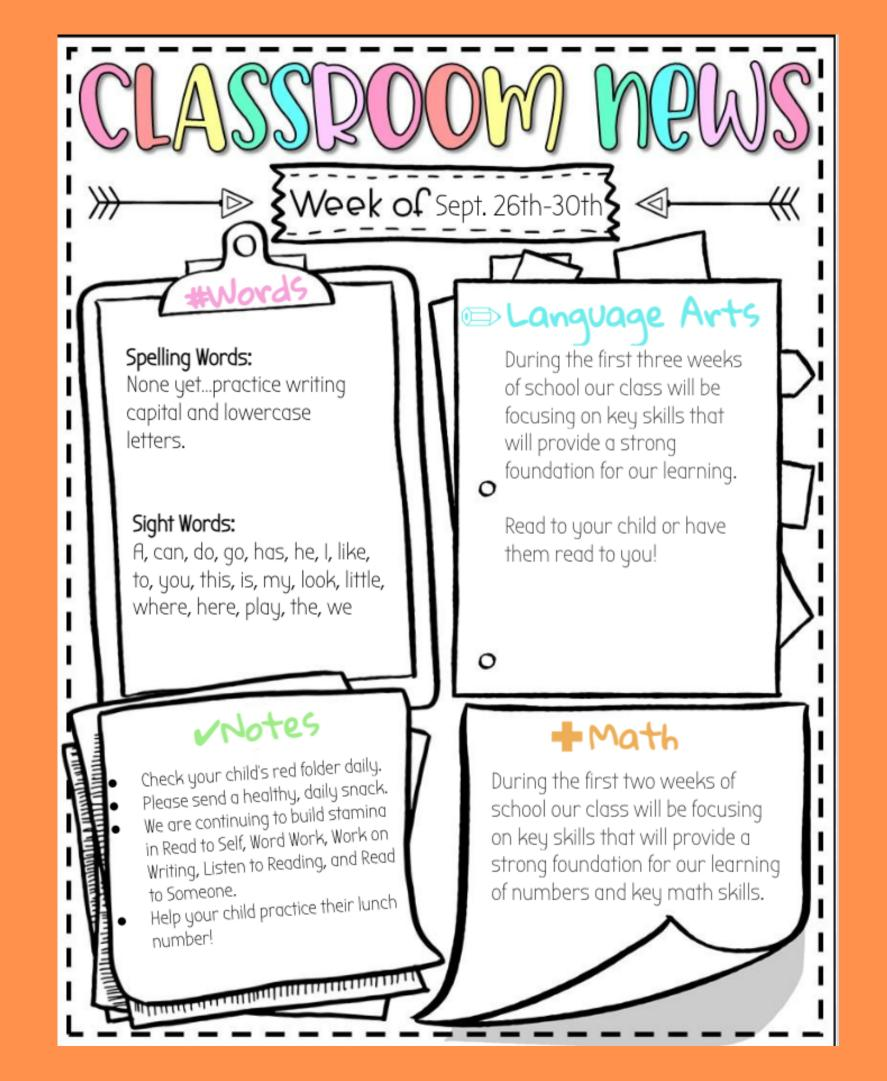


### Parent Communication

- Email/Seesaw Messages
- Red Take-Home Folders
- Weekly Printed Newsletters
  - Monthly Calendars
    - Conferences

Classroom News

Our classroom weekly newsletters are sent home in your child's red folder either on Friday or Monday.



## We Will SOAR Through 1st Grade!

WE LOOK FORWARD TO A GREAT YEAR! LOVE, YOUR 1ST GRADE TEACHERS

